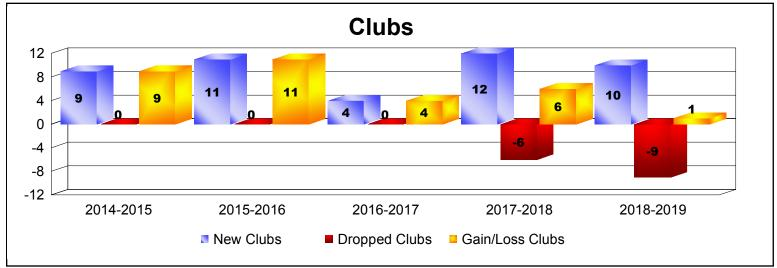
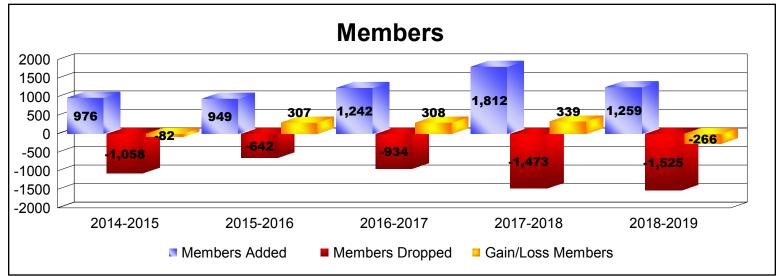
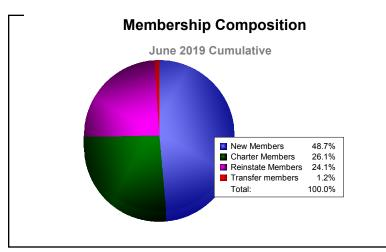
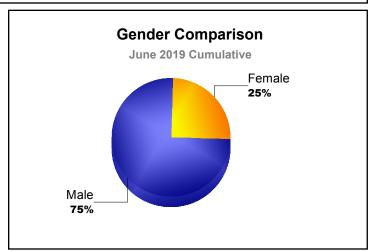
District 3233E2 As of June 2019 Cumulative

Year	New Clubs	Dropped Clubs	Gain/ Loss Clubs	New Members	Charter Members	Reinstate Members	Transfer Members	Total Member Added	Total Members Dropped	Gain/ Loss Members
2014-2015	9	0	9	591	349	25	11	976	-1058	-82
2015-2016	11	0	11	609	284	53	3	949	-642	307
2016-2017	4	0	4	888	182	159	13	1242	-934	308
2017-2018	12	-6	6	1107	492	207	6	1812	-1473	339
2018-2019	10	-9	1	613	328	303	15	1259	-1525	-266
Average	9	-3	6	762	327	149	10	1248	-1126	121









MBR0065 Page 1 of 1 10/3/2019 3:10:37PM